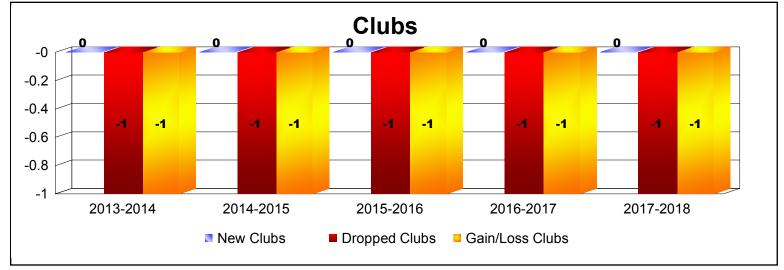
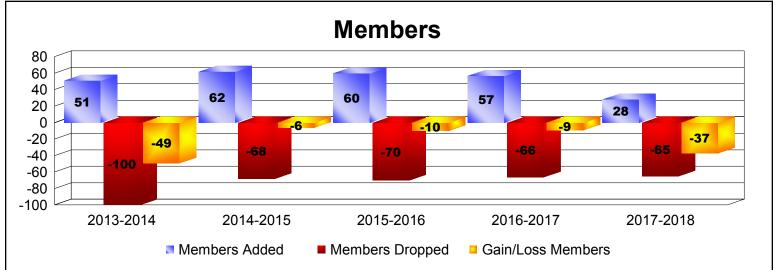
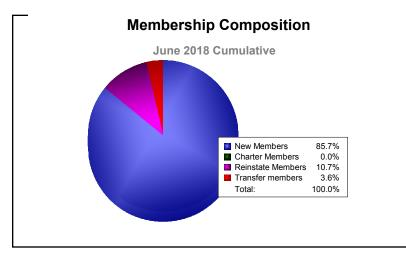
District 28 U

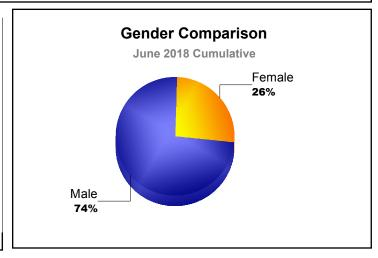
As of June 2018 Cumulative

Year	New Clubs	Dropped Clubs	Gain/ Loss Clubs	New Members	Charter Members	Reinstate Members	Transfer Members	Total Member Added	Total Members Dropped	Gain/ Loss Members
2013-2014	0	-1	-1	49	0	2	0	51	-100	-49
2014-2015	0	-1	-1	58	0	3	1	62	-68	-6
2015-2016	0	-1	-1	54	0	2	4	60	-70	-10
2016-2017	0	-1	-1	56	0	0	1	57	-66	-9
2017-2018	0	-1	-1	24	0	3	1	28	-65	-37
Average	0	-1	-1	48	0	2	1	52	-74	-22









MBR0065 Page 1 of 1 8/27/2018 9:27:17AM